

Linux Performance Analysis: Parallel, Serial and I/O

Per Ekman (pek@pdc.kth.se) System Engineer, PDC/KTH

Philip Mucci (mucci@cs.utk.edu) Visiting Scientist, PDC/KTH Research Consultant, UTK

LCSC 2004 Linköping, Sweden

http://www.cs.utk.edu/~mucci/latest/mucci_talks.html http://www.pdc.kth.se/~pek





Overview

- PAPI and Hardware Performance Analysis
- A Production Ready Tool Suite
- Site Wide Performance Monitoring at PDC
- IOTrack: Passively Tracking I/O





Overall Performance

"The single most important impediment to

good parallel performance is still poor single-

node performance."

- William Gropp

Argonne National Lab





Linux Performance Infrastructure

- Contrary to popular belief, the Linux Performance Infrastructure is well established.
- PAPI/Kernel Support is +7 years old.
- Wide complement of tools from which to choose, but few are production quality.
- Sun, IBM, Dell, HP and other major vendors are focusing on Linux Clustering and HPC.
 - More focus on performance than ever before.





The Adaptability Gap (Thanks Bjørn)

- Until we have....
 - Hardware counter based profile directed feedback in compilers.
 - Adaptable, reconfigurable, real-time computing resources that eat C/Fortran not VHDL. (MMU's, FPGA's)
 - Matched memory, interconnect bandwidth, logic-level latencies for offboard communication.
 - Generalized zero-copy infrastructure in kernel/user space.
- We need tools and expertise to narrow it.





Hardware Performance Counters

- Performance Counters are hardware registers dedicated to counting certain types of events within the processor or system.
 - Usually a small number of these registers (2,4,8)
 - Sometimes they can count a lot of events or just a few
 - Symmetric or asymmetric
- Each register has a various modes of operation.
 - Interrupt on overflow
 - Edge detection (cycles vs. events)
 - User vs. kernel mode



Hardware Performance Data

- Cycle count
- Instruction count
 - All instructions
 - Floating point
 - Integer
 - Load/store
- Branches
 - Taken / not taken
 - Mispredictions
- Pipeline stalls due to
 - Memory subsystem
 - Resource conflicts

- Cache
 - I/D cache misses for different levels
 - Invalidations
- TLB
 - Misses
 - Invalidations





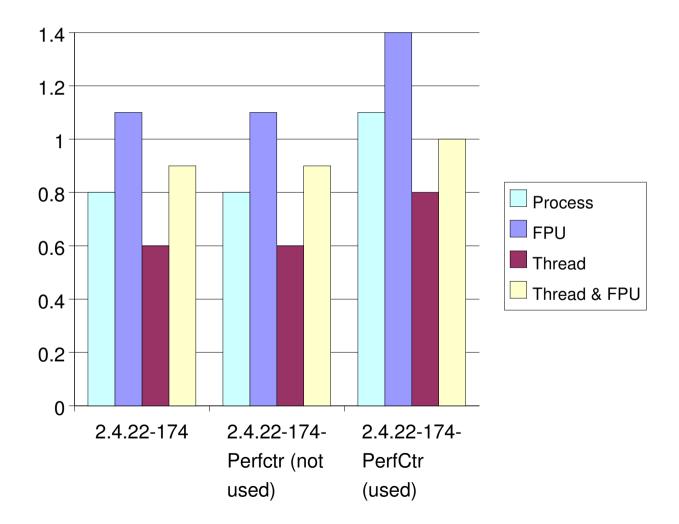
Linux Kernel Support for PMC

- Performance counters are part of the thread context, just like FPU registers.
 - Dedicated, per-thread measurements
- Cost of switching is minimal when lazyevaluation is used.
- Linux Kernel Integration
 - IA64: HP designed and pushed 'perfmon' into mainline by inheritance. (syscall based)
 - x86/x86_64: PerfCtr, designed by Mikael
 Pettersson in Uppsala. (mmap based)
 - Accepted in 2.6-mm series.





PerfCtr 2.6 Context Switches





Parallelldatorcentru



PAPI

Performance Application Programming Interface

- The purpose of PAPI is to implement a standardized portable and efficient API to access the hardware performance monitor counters found on most modern microprocessors.
- The goal of PAPI is to facilitate the optimization of parallel and serial code performance by encouraging the development of cross-platform optimization tools.







PAPI 3.0

- Full enumeration of platform-specific metrics
- Overflow and profiling on multiple events simultaneously
- Complete memory hierarchy information
- Complete shared library map
- Thread safe, high level API
- Efficient thread local storage and locking routines
- 32 and 64-bit profiling buckets (vs. 16-bit in SVR4/POSIX)





PAPI 3.0 Release

- Final release scheduled this week after 1 year Beta.
- Vastly lower measurement overheads.
- New support for Intel EM64T and Cray X1 (SSP/MSP)
- Updated Web Site and Documentation:
 - Links to New tools, Example codes
 - Improved Web page
 - Bugzilla Database





Open Source Tool Suite

- Mostly Orthogonal Functionality
- Well Documented
- Extensively Tested
- Actively Supported
 - Not just a research effort or a funding vehicle.
- 100% Open Source
- Expose Gaps in Research





Essential Tool Functionality

- Must work with Pthreads, OpenMP, MPI, fork() and exec().
- Passive Tools
 - Require no modification/instrumentation of source or object code.
 - Library preloading and/or name shifting.
- Active Tools
 - Instrumentation performed.
 - Binary
 - Source





Tool Methodology

- Direct Measurements read raw values of Metrics.
 - Overall/Global Measurements. (aka Quick & Dirty)
 - Site based.
 - Module/Function/Loop/Basic Block
 - Address Range





Tool Methodology

- Indirect Measurements infer values from probabilistic distributions.
- Statistical Profiling, developing a Histogram with X axis = Location, Y axis = Event Count.
- Event could equal:
 - Timer interrupts (like Gprof)
 - Hardware Counter Overflows on arbitrary Thresholds





The PDC Tool Collection

- PerfSuite from NCSA
- HPCToolkit from Rice U.
- TAU from U. Oregon.
- MpiP from LLNL
- Jumpshot/MPICH from MS State.
- IOTrack from PDC/KTH





PerfSuite from NCSA

- psrun/psprocess
- Command line tool similar to IRIX's perfex command.
- Does aggregate counting of the entire run. Also provides statistical profiling.
- Uses library preloading.
- Output is XML or Plain Text.
 - Machine information
 - Raw counter values
 - Derived metrics





PSRUN Sample Output

PerfSuite Hardware Performance Summary Report Version : 1.0 Created : Mon Dec 30 11:31:53 AM Central Standard Time 2002 Generator : psprocess 0.5 XML Source : /u/ncsa/anyuser/performance/psrun-ia64.xml Execution Information						
Date : Sun Dec 15 21:01:20 2002 Host : user01 Processor and System Information						
Node CPUs : 2 Vendor : Intel Family : IPF Model : Itanium CPU Revision : 6 Clock (MHz) : 800.136 Memory (MB) : 2007.16						
Pagesize (KB): 16 Cache Information						
Cache levels : 3						
Level 1 Type : data Size (KB) : 16 Linesize (B) : 32 Assoc : 4 Type : instruction Size (KB) : 16 Linesize (B) : 32 Assoc : 4						
Level 2 Type : unified Size (KB) : 96 Linesize (B) : 64 Assoc : 6						
Level 3 Type : unified Size (KB) : 4096 Linesize (B) : 64 Assoc : 4						



Parallelldatorcentrum



PSRUN Sample Output

Index Description	Counter Value
1 Conditional branch instructions mispredicted	4831072449
2 Conditional branch instructions correctly predicted	52023705122
3 Conditional branch instructions taken	47366258159
4 Floating point instructions	86124489172
5 Total cycles	594547754568
6 Instructions completed	1049339828741
7 Level 1 data cache accesses	30238866204
8 Level 1 data cache hits	972479062
9 Level 1 data cache misses	29224377672
10 Level 1 instruction cache reads	221828591306
11 Level 1 cache misses	29312740738
12 Level 2 data cache accesses	129470315862
13 Level 2 data cache misses	15569536443
14 Level 2 data cache reads	110524791561
15 Level 2 data cache writes	18622708948
16 Level 2 instruction cache reads	566330907
17 Level 2 store misses	1208372120
18 Level 2 cache misses	15401180750
19 Level 3 data cache accesses	4650999018
20 Level 3 data cache hits	186108211
21 Level 3 data cache misses	4451199079
22 Level 3 data cache reads	4613582451
23 Level 3 data cache writes	38456570
24 Level 3 instruction cache misses	3631385
25 Level 3 instruction cache reads	17631093
26 Level 3 cache misses	4470968725
27 Load instructions	111438431677
<pre>28 Load/store instructions completed</pre>	130391246662
29 Cycles Stalled Waiting for memory accesses	256484777623
30 Store instructions	18840914540
31 Cycles with no instruction issue	61889609525
32 Data translation lookaside buffer misses	2832692

Event Index

1: PAPI BR MSP	2: PAPI BR PRC	3: PAPI BR TKN	4: PAPI FP INS
5: PAPI TOT CYC	6: PAPI TOT INS	7: PAPI L1 DCA	8: PAPI L1 DCH
9: PAPI ⁻ L1 DCM	10: PAPI ⁻ L1 ICR	11: PAPI ⁻ L1 ⁻ TCM	12: PAPIL2 DCA
13: PAPI ^{L2} DCM	14: PAPI ^{L2} DCR	15: PAPI ^{L2} DCW	16: PAPI ^{L2} ICR
17: PAPIL2_STM	18: PAPI ^{L2} TCM	19: PAPI ⁻ L3 ⁻ DCA	20: PAPIL3 DCH
21: PAPIL3 DCM	22: PAPIL3 DCR	23: PAPI ⁻ L3 ⁻ DCW	24: PAPIL3ICM
25: PAPI_L3_ICR	26: PAPI_L3_TCM	27: PAPI_LD_INS	28: PAPI_LST_INS
29: PAPI MEM SCY	30: PAPI SR INS	31: PAPI STL ICY	32: PAPI TLB DM



Parallelldatorcentrun



PSRUN Sample Output

Statistics

Graduated instructions per cycle	1.765
Graduated floating point instructions per cycle	0.145
% graduated floating point instructions of all graduated instructions	8.207
Graduated loads/stores per cycle	0.219
Graduated loads/stores per graduated floating point instruction	1.514
Mispredicted branches per correctly predicted branch	0.093
Level 1 data cache accesses per graduated instruction	2.882
Graduated floating point instructions per level 1 data cache access	2.848
Level 1 cache line reuse (data)	3.462
Level 2 cache line reuse (data)	0.877
Level 3 cache line reuse (data)	2.498
Level 1 cache hit rate (data)	0.776
Level 2 cache hit rate (data)	0.467
Level 3 cache hit rate (data)	0.714
Level 1 cache miss ratio (instruction)	0.003
Level 1 cache miss ratio (data)	0.966
Level 2 cache miss ratio (data)	0.120
Level 3 cache miss ratio (data)	0.957
Bandwidth used to level 1 cache (MB/s)	1262.361
Bandwidth used to level 2 cache (MB/s)	1326.512
Bandwidth used to level 3 cache (MB/s)	385.087
% cycles with no instruction issue	10.410
% cycles stalled on memory access	43.139
MFLOPS (cycles)	115.905
MFLOPS (wallclock)	114.441
MIPS (cycles)	1412.190
MIPS (wallclock)	1394.349
CPU time (seconds)	743.058
Wall clock time (seconds)	752.566
% CPU utilization	98.737





HPCToolkit from Rice U.

- Use event-based sampling and statistical profiling to profile unmodified applications: hpcrun
- Interpret program counter histograms: hpcprof
- Correlate source code, structure and performance metrics: hpcview/hpcquick
- Explore and analyze performance databases: hpcviewer
- Linux IA32, x86_64, IA64





HPCToolkit Goals

- Support large, multi-lingual applications
 - Fortran, C, C++, external libraries (possibly binary only) with thousands of procedures, hundreds of thousands of lines
 - Avoid
 - Manual instrumentation
 - Significantly altering the build process
 - Frequent recompilation
- Collect execution measurements scalably and efficiently
 - Don't excessively dilate or perturb execution
 - Avoid large trace files for long running codes
- Support measurement and analysis of serial and parallel codes
- Present analysis results effectively
 - Top down analysis to cope with complex programs
 - Intuitive enough for physicists and engineers to use
 - Detailed enough to meet the needs of compiler writers
- Support a wide range of computer platforms





HPCToolkit Sample Output

00	0			sample			
sample	e.c						
0	10 11 12) int ma	un() { le s=0,s2=0; int i,j;				
000	13 14	for (j	$= 0; j < T; j++) \{$ (i = 0; i < N; i++) {				
Ŏ	15 16	b[}	i] = 0;				
A	17 18 19	mei	ara(a); mset(a,0,sizeof(a)); (i = 0; i < N; i++) {				
000	20 21	s ·	+= a[i]*b[i]; += a[i]*a[i]+b[i]*b[i];				
	22 23 24 25 26	} print }	f("s %f s2 %f\n",s,s2);	^			
	Sco	opes		PAPI_TOT_CYC	PAPI_TOT_INS	PAPI_FP_INS	PAPI_L1_LDM
Expe			te Metrics	8.66e09	2.02e09	5.03e08	2,16e08
201	.oad mod	1997 - 1994 - 1994 - 1994 - 1994 - 1994 - 1994 - 1994 - 1994 - 1994 - 1994 - 1994 - 1994 - 1994 - 1994 - 1994 -		7.40e09 85.5%	2.02e09 100.0	5.03e08 100.0	2.16e08 99.9%
•	িr sample ▼ 1 ma			7.40e09 85.5% 6.13e09 70.8%	2.02e09 100.0 1.68e09 83.3%	5.03e08 100.0 5.03e08 100.0	2.16e08 99.9% 2.16e08 99.7%
	▼ ☆	loop at	t sample.c: 13-21	6.13e09 70.8%	1.68e09 83.3%	5.03e08 100.0	2.16e08 99.7%
► 🕆 loop at sample.c: 19-21			p at sample.c: 19-21	4.86e09 56.2%	1.26e09 62.5%	5.03e08 100.0	2.15e08 99.5%
► ☆ loop at sample.c: 14-15 sample.c: 13			것은 잘 가지 않는 것 같아요? 그 것 같아요? 이 집에 가지?	1.27e09 14.7% 3.28e04 0.0%	4.20e08 20.8%		3.93e05 0.2%
► 🕆 cleara				1.27e09 14.7%	3.36e08 16.7%		3.60e05 0.2%
► 4 I	.oad mod	lule /lib	/libc-2.3.3.so	1.25e09 14.5%	6.23e05 0.0%		2.62e05 0.1%
						1	



Parallelldatorcentrur



OProfile

- Oprofile is a statistical profiler put into RedHat kernels and adopted by other Linux vendors.
- Implementation is good for overall system tuning, but useless for production environments.
 - No aggregate counter support
 - Must be configured by root
 - Non-existent API





TAU from U. Oregon

- Tuning and Analysis Utilities (11+ year project effort)
- Integrated toolkit for parallel and serial performance instrumentation, measurement, analysis, and visualization
- Open software approach with technology integration
- Robust timing and hardware performance support using PAPI
- TAU supports both profiling and tracing models.





Some TAU Features

- Function-level, block-level, statement-level
- Support for callgraph and callpath profiling
- Parallel profiling and Inter-process communication events
- Supports user-defined events
- Trace merging and format conversion





TAU Instrumentation

- Flexible mechanisms:
 - Source code both manual and automatic.
 - C, C++, F77/90/95 (Program Database Toolkit (PDT))
 - OpenMP (directive rewriting (Opari), POMP spec)
 - Object code
 - pre-instrumented libraries (e.g., MPI using PMPI)
 - Executable code
 - dynamic instrumentation (pre-execution) (DynInstAPI)





TAU Parallel Display

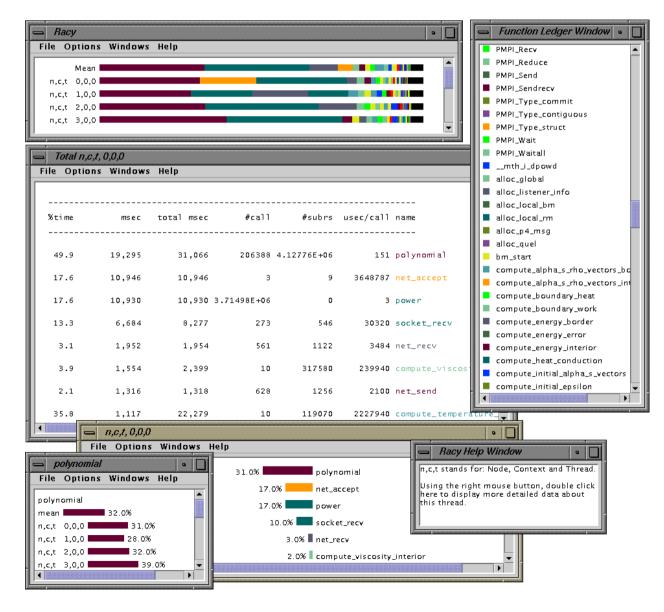
	0	Me days		rof: pprof.dat/Pa	Contraction of the second s			
le	Options	Windows	Help					
						4		
								-
								-
					le l			
					and the second se			
							- 2 - 2 -	
						ų 👘		
								-
					1000			
					1000	- 1 C	C Riege	
					- Comment			
					12			
						-		
						, 7		
						2	7 7 2	
						1		
					- E.	7		
				100	jane -			
					100			
						5		
				the second second		, i -		
					and the second			
				1	and the second sec	-		-



Parallelldatorcentrun



TAU Program Display





Parallelidatorcentru



MPI Profiling

- How much time we are spending in communication.
 - Load balance
 - Algorithm design
 - Synchronization and scaling
- MPI tools to do this via the MPI profiling interface.
 - MpiP for aggregate statistics and call site information.
 - Jumpshot-4 for trace generation and visualization.





MpiP: Lightweight MPI Profiling

- Trace generation of MPI calls is Heavyweight!
- Trace is generated but reduced at runtime
- Short text summary is generated at the end of execution.
- Traces:
 - MPI I/O
 - Callsite and callstack (optional)
 - Controlled scope with MPI_Pcontrol().





MpiP: Lightweight MPI Profiling

- MPIP is a lightweight, scalable profiling tool for gathering timing information about MPI applications
 - Records cumulative time for each MPI callsite
 - Tested up to 4,096 processors
 - Output data size is time-invariant
 - Timing information provides first order approximation of performance problems
- Short text summary is generated at the end of execution.





MpiP Tracing

- No large tracefiles or large perturbation on application
- Traces:
 - MPI 1 and MPI 2 Calls
 - MPI I/O
 - Callsite and callstack (optional)
 - Controlled scope with MPI_Pcontrol().





MpiP v2.7 Output

@ Command : /afs/pdc.kth.se/home/m/mucci/mpiP-2.7/testing/./sweep-ops-stack.exe /tmp/SPnodes-mucci-0 @ Version : 2.7 @ MPIP Build date : Aug 17 2004, 17:04:36 @ Start time : 2004 08 17 17:08:48 @ Stop time : 2004 08 17 17:08:48 @ MPIP env var : [null] @ Collector Rank : 0 @ Collector PID : 17412 @ Final Output Dir : . @ MPI Task Assignment : 0 h05n05-e.pdc.kth.se @ MPI Task Assignment : 1 h05n35-e.pdc.kth.se @ MPI Task Assignment : 2 h05n05-e.pdc.kth.se @ MPI Task Assignment : 3 h05n35-e.pdc.kth.se

@--- MPI Time (seconds)

Task	AppTime	MPITime	MPI%
0	0.084	0.0523	62.21
1	0.0481	0.015	31.19
2	0.087	0.0567	65.20
3	0.0495	0.0149	29.98
*	0.269	0.139	51.69

@--- Aggregate Time (top twenty, descending, milliseconds)





MpiP v2.7 Output 2

@ Callsit	e Time st	atist:	ics (all,	millised	onds): 16	
		-				
Name	Sit	ce Ranl	c Count	Max	Mean	
Min App%	MPI%					
Allreduce		1 (0 2	0.105	0.087	
0.069 0.21	0.33					
Allreduce		1 :	1 2	0.118	0.08	
0.042 0.33	1.07					
Allreduce		1 :	2 2	0.11	0.078	
0.046 0.18	0.27					
Allreduce		1 :	3 2	0.102	0.072	
0.042 0.29	0.97					
Barrier		1 (0 3	51.9	17.3	
0.015 61.86	99.44					
Barrier		1 :	1 3	0.073	0.0457	
0.016 0.29	0.91					
Barrier		1 :	2 3	54.9	18.8	
0.031 64.90	99.53					
Barrier		1 :	3 3	1.56	1.02	
0.035 6.20	20.68					
Bcast		1 (0 2	0.073	0.0535	
0.034 0.13	0.20					
Bcast		1 :	1 2	0.037	0.023	
0.009 0.10	0.31					
Bcast		1 :	2 2	0.084	0.046	
0.008 0.11	0.16					
Bcast		1 :	3 2	0.03	0.0275	
0 0 0 5 0 1 1	0 2 7					



Parallelidatorcentrur



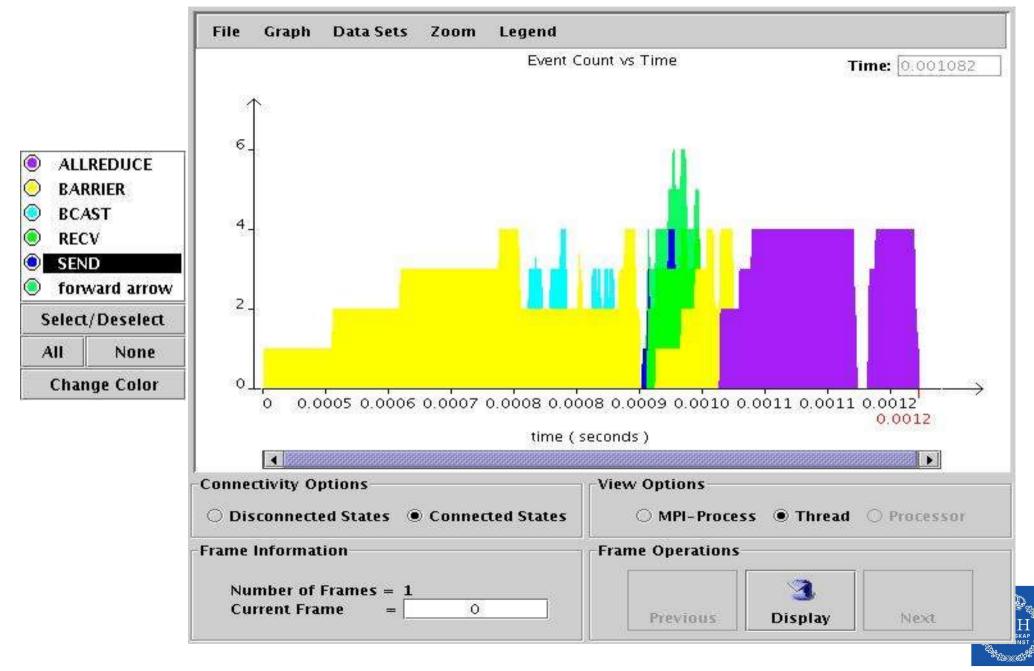
Jumpshot: MPI Visualization

- If we need to see the exact sequence of messages exchanged between processes.
- MPI tracing by relinking our application using the Jumpshot MPE libraries that can be used with any MPI.
- Jumpshot-3 included with MPICH 1.2.6.
- Jumpshot-4 is a separate release.





Jumpshot-3 Main Window





Jumpshot-3 Timeline





Performance Work at PDC

- Long History of Focus on Performance
 - Early use of Hardware Counters on the SP2 in Batch System for per CPU collection
- Collaboration with PAPI group from ICL/University of Tennessee
 - Work on Itanium 2, Opteron port and involved in the design of PAPI 3
- Development of custom monitoring scripts for the Itanium 2 cluster: "Lucidor".
- Performance Analysis and Optimization Workshop of 2003: Brought researchers in the field from all around Scandinavia





Site Wide Performance Monitoring at PDC

- Integrate complete job monitoring in the batch system itself.
- Track every cluster, group, user, job, node all the way down to individual threads.
- Zero overhead monitoring, no source code modifications.
- Near 100% accuracy.





Site Wide Performance Monitoring at PDC

- Allow performance characterization of all aspects of a technical compute center:
 - Application Workloads
 - System Performance
 - Resource Utilization
- Provide users, managers and administrators with a quick and easy way to track and visualize performance of their jobs/system.
- Complete integration from batch system to database to PHP web interface.
- Motivated by work at PDC & NCSA.





The PDC System: Front End

- PDC Runs a modified EASY Scheduler.
- Easy runs a:
 - Preamble/Postamble on the front end that prepares the data directory and some state.
 - Easy works by editing remote /etc/passwd.
 - Reserved nodes get their real shell running under 'papiex', a PSRUN like tool that uses LD_PRELOAD to see everything.
 - Data is dumped when processes exit into private area.





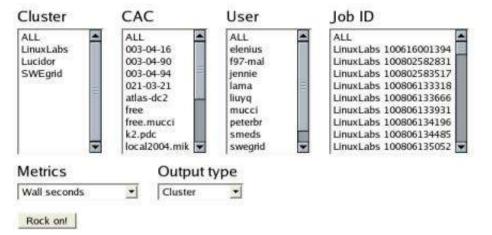
The PDC System: Back End

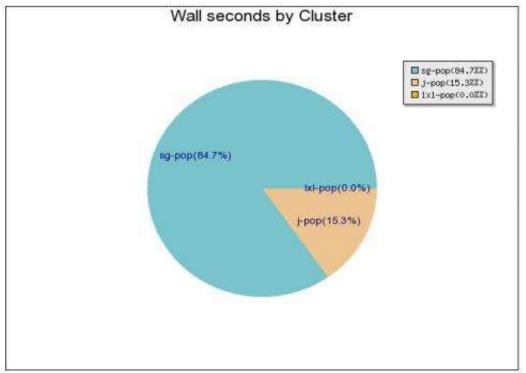
- Perl scripts walk the data directory and insert the data into a Postgres database using the DBI interface.
- Interface is run on webserver with PHP scripts and JPGraph.





PDC Performance Miner Main Window

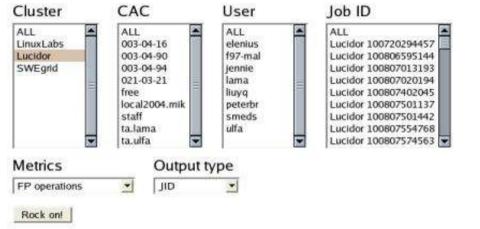


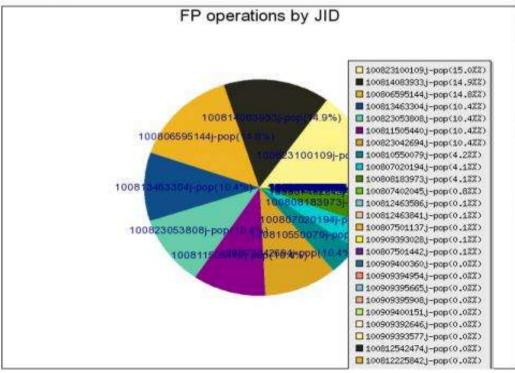






PDC Performance Miner FP Ops by Job ID

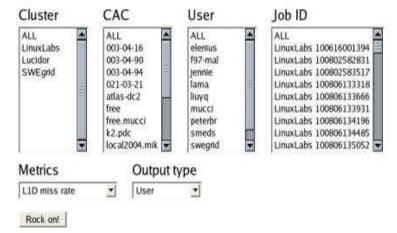


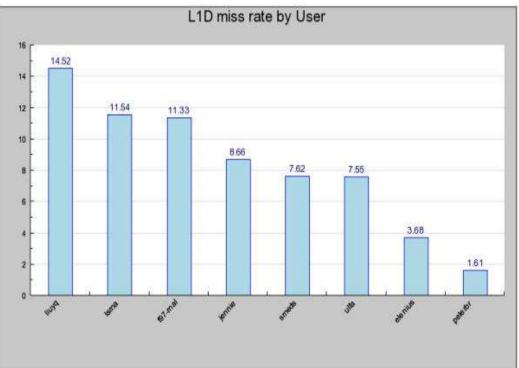






PDC Performance Miner L1 Miss Rate by User

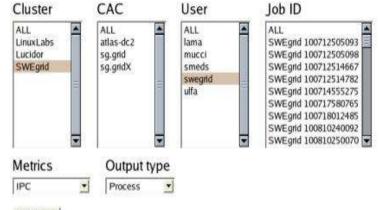




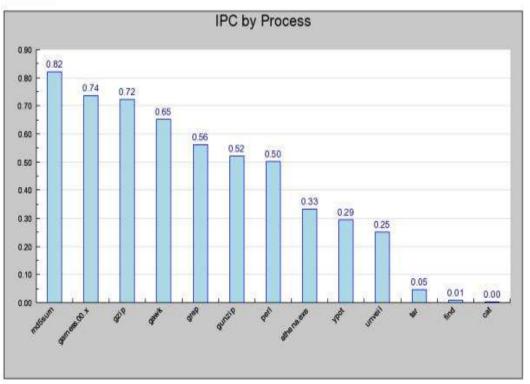




PDC Performance Miner IPC by Process for SweGrid



Rock on!







IO Track Goals

- Understand application I/O patterns in order to:
 - Direct optimization efforts for applications
 - Direct system design and tuning
 - Give a better understanding of I/O needs in general
- Provide an infrastructure for automatic I/O tuning





IO Track Overview

- IOtrack consists of three components:
 - iowrap A preloaded library that traps calls to libc and creates log-files for each process.
 - logread A tool to analyze iowrap log-files.
 (not yet finished)
 - iotrack A driver program.





Iowrap Internals

- iowrap traps I/O calls to libc using function replacement.
 - File descriptor creation/close:
 - open/close/creat/dup/socket/accept/fcntl
 - I/O on File descriptors:
 - read/write/readv/writev/send/recv/sendto recvfrom/lseek/sendmsg/recvmsg
 - Stream I/O
 - fopen/fclose/fdopen/fread/fwrite/fprintf/fscanf
- mmap-based I/O is not handled: If the user knows enough to use mmap, we probably don't need to help.





Logfile Format

• Currently ASCII, may change in the future.

0.607013:LIBRARY LOADED:pid 3082:ppid 3738:process /usr/bin/head:args /etc/passwd 0.607375:OPEN:new fd 4:/etc/passwd 0.607444:READ:fd 4:request size 4096:I/O size 4096 0.607480:LSEEK:fd 4:offset -3356:whence -1:new pos 1 0.607663:CLOSE:fd 4 0.607714:CLOSE:fd 3





Data from Log File

- Size of I/Os
- Which files are accessed?
- Location of I/Os within files
- I/O tracing withing files
- Redundant operations





Performance Impact

- Not well characterized as of yet, but generally depends on:
 - The granularity of IO
 - The amount of buffering performed in IOTrack.
- Data without buffering using 'sob' filesystem benchmark.
 - 1% overhead on reading 10 128MB files with 32MB block size.
 - 47% overhead on reading 16k 128kB files with 4kB block size.





Gaussian03 C02 Data test653

- Runtime is 31 minutes on 900Mhz Itanium2
- Profiling overhead was 3.5%
- 3 processes
 - 29 executions of 15 binaries
- 180 opens on 13 files
- Essentially all I/O goes to \$GAUSS_SCRDIR, a temporary storage area on local disk
- Aggregate I/O is 14GB writes and 68GB reads





Gaussian03 C02 Data test653

- Total # of read/write calls is 3.4M
- Average I/O write size is 23.7kB
- Average I/O read size is 25.4kB
- 90% writes are 16kB
- 33% reads are 18.75kB
- 33% reads are 12.5kB
- 33% reads are 37.5kB





IOTrack Information

- This is a work in progress!
- Developed as part of a SNIC project on storage led by NSC.
- Code at http://www.pdc.kth.se/~pek/iotrack
- Contact:
 - Per Ekman, pek@pdc.kth.se
 - Philip J. Mucci, mucci@cs.utk.edu





Links

- PAPI
 - http://icl.cs.utk.edu/projects/papi
 - PerfCtr
 - http://user.it.uu.se/~mikpe/linux/perfctr/2.6
 - Perfmon
 - http://www.hpl.hp.com/research/linux/perfmon
- IOTrack
 - http://www.pdc.kth.se/~pek/iotrack
- HPCToolkit
 - http://www.hipersoft.rice.edu/hpctoolkit





Links

• PerfSuite

- http://perfsuite.ncsa.uiuc.edu

- TAU
 - http://www.cs.uoregon.edu/research/paracomp/tau/tautools
- MPIP
 - http://www.llnl.gov/CASC/mpip
- Jumpshot-4
 - http://www-unix.mcs.anl.gov/perfvis/software/viewers





Credits

• PDC

- http://www.pdc.kth.se

• ICL/UTK

- http://icl.cs.utk.edu

- Additional work on PDC Performance Miner:
 - Daniel Ahlin, Johan Danielsson, Lars Malinowski, Ulf Andersson, Nils Smeds
- Work funded in part by:
 - US: DoE MICS, DoE SciDAC, NSF PACI Alliance
 - Sweden: SNIC

