

Niclas Andersson

nican@nsc.liu.se

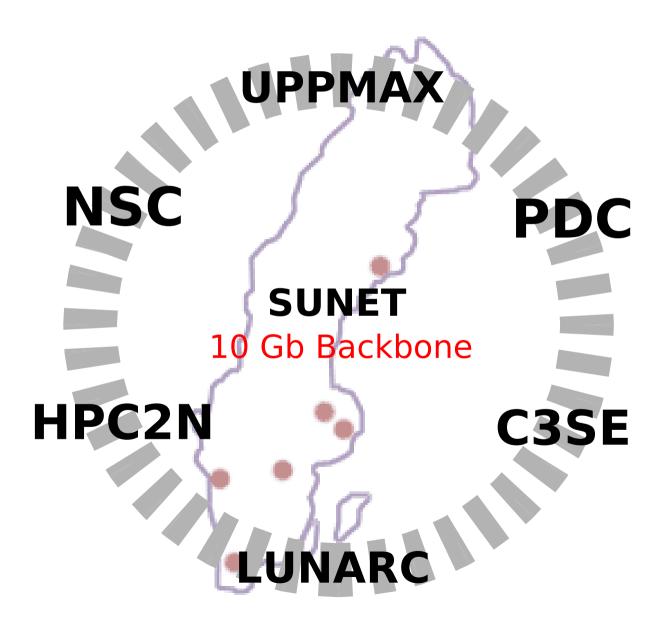


National Supercomputer Centre

- NSC is provider of leading edge supercomputing resources to NSC partners SMHI and SAAB and to members of academic institution throughout Sweden.
- Independent organisation within Linköping University
- Staff: 17 people
- Created 1989 when LiU purchased a Cray XMP
 - Saab purchased a Cray 1A 1983. The national science council bought 2000 CPUhours/year for academic use.



Swedish National Infrastructure for Computing





HPC computing resources @ NSC

- National Academic Resources
 - Neolith, cluster w. IB (HP)
 - Mozart, SMP
 - Smokerings, cluster
- Local Academic Resources
 - Tornado, cluster w. IB
 - **Green**, cluster
 - Dayhoff. cluster

- Weather Forecast Production (SMHI*)
 - Bore (soon) cluster w. IB (HP)
 - Blixt, cluster w. IB
 - Bris, cluster w. SCI
- Weather Model Development (SMHI*)
 - Gimle (soon) cluster w. IB (HP)
 - Dunder, cluster w. IB
- SAAB AB
 - Darkstar, Maxwell, Hyperion, cluster
 - Navier, Hooke, SMP



HPC storage resources

Dedicated Disk Storage

- High Energy Physics
 - Serenity (LHC Tier-1), 56 TiB dCache
 - Tank (IceCube), 25 TiB
 dCache
- Climate Research
 - D&T storage
 Lustre
- @ SMHI
 - Research Projects
 XFS
 - Archive

Tape Storage

- Common for all resources
- Backup
- Hierarchical Storage
- IBM 3584
- TSM/HSM
- Currently: 85 Mfiles, 240 TiB



Network Infrastructure

- Current: Only gigabit switches. LiU backbone is routing all NSC traffic
- Coming: Redundant router structure
 - LAN connections to NSC resources at SMHI.
 - Direct connection from NSC to LiU border router.
 - Enable buildup of 10 Gb infrastructure

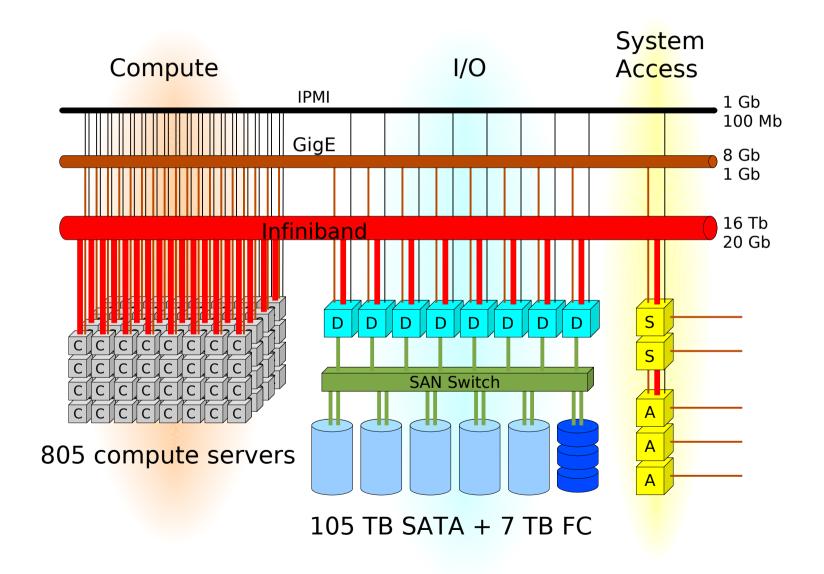


Neolith

- Largest academic HPC resource in Sweden
 60 TFlops peak, 44,5 TFlops Linpack, #23 on top500
- Computing: 6440 cores in 805 DL140g3
 - Intel Xeon Clovertown, 2.33 GHz
 - 725 with 16 GiB, 80 with 32 GiB, total 14 TiB
- Admin: 2 x DL380
- Access: 3 x DL380
- Network: Infiniband DDR, Full bisection + GigE + ILO
- Disk Storage:
 - 8 x DL380
 - 5 x Nexsan SataBeast (SATA) + 1 x IBM DS4700 (FC)
 - GPFS



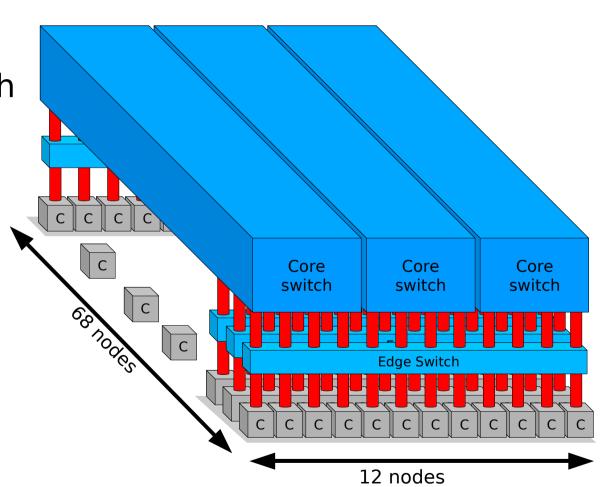
I/O, system and access servers





Double Data Rate Infiniband

- Fat tree topology
- Full bisection bandwidth
- 3 Core switches (288 ports)
- 68 + 1 Edge swiches (24 ports)
- 20 + 20 Gbit/s channel bandwidth



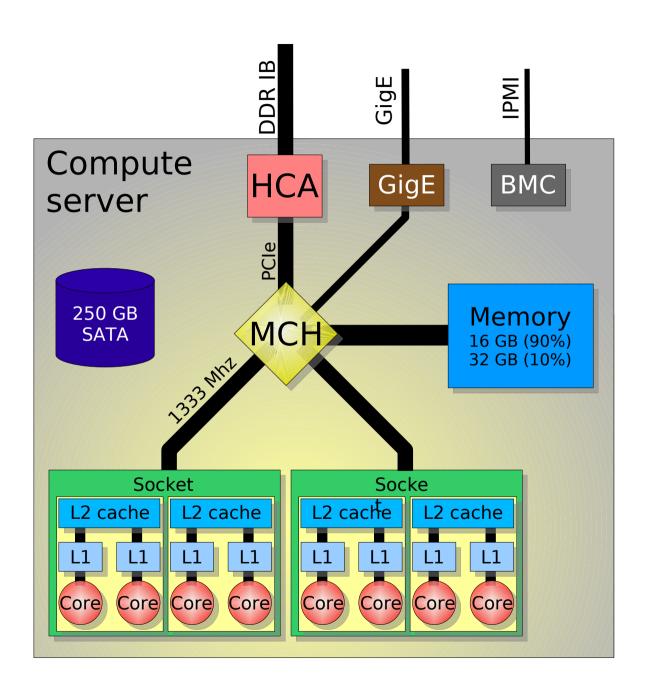


Bore / Gimle (to be installed soon)

- For national weather forecast production (Bore) and weather model development (Gimle)
- Computing: 1120 cores in 140 DL160g5
 - Intel Xeon Harpertown, E5462 (2.8 GHz)
 - 2.3 TiB memory
- Admin: 2 x DL380
- Access: 2 x DL380
- Network: Infiniband DDR, Full bisection + GigE + ILO
- Disk Storage (Bore):
 - 3 x DL380
 - 1 x Nexsan SataBeast
 - XFS



- 2 x Intel Xeon Clovertown Quadcore
- 64-bit architecture
- 2.33 GHz
- 4Flop/clock/core (using SSE3)





System Software

- OS: Linux
- Distribution: CentOS
- File system: GPFS
- MPI: Scali MPI, OpenMPI, HPMPI with some ISVs
- Compilers: Intel, GCC, PGI
- Math lib: Intel MKL
- Job Mgmt/Scheduler: Slurm/Moab
- Conf Mgmt: Systemimager, BitTorrent Full installation with each boot.
- Homegrown job start & compiler wrappers



Neolith current status

- Not entirely accepted yet
- Issues:
 - Memory ECC errors
 - Not all memory seen during POST
 - CMOS battery drainage
 - Lacking tools to update BIOS settings remotely
- Users on half of the system

